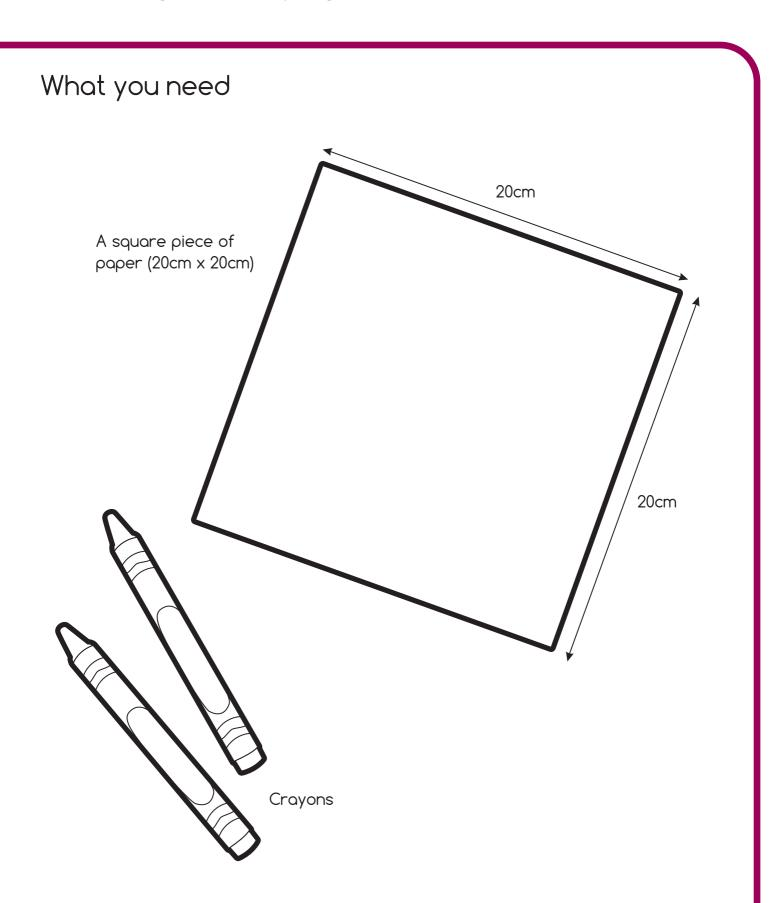
## Origami Frog



Fun things to do: page 1 of 3





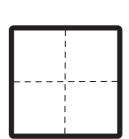


## Origami Frog

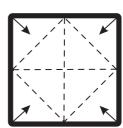


Fun things to do: page 2 of 3

Fold the square into quarters and then unfold.

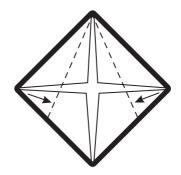


Fold each of the four corners into the centre point.



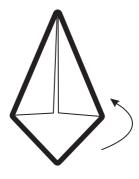
2

Fold the two opposite corners into the centre line.



3

Fold the bottom triangle upwards.



4

The Inland Waterways Association



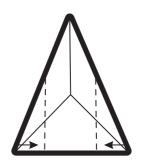
canalriverexplorers.org.uk

## Origami Frog



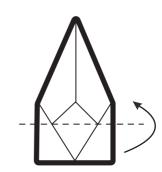
Fun things to do: page 3 of 3

Fold the bottom corners to the middle of the bottom edge.



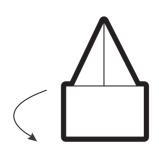
5

Fold the bottom portion upwards along the dotted line.



6

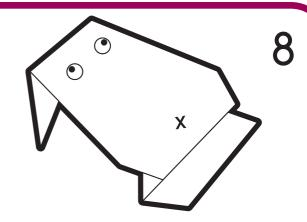
Fold the top half back towards yourself to make the frog's legs.



7

Draw eyes on the frog's head. Press on the 'x' to make the frog jump.

How far can you make him go?



The Inland Waterways Association



canalriverexplorers.org.uk