

Reducing our carbon footprint: Recycle your old clothes

Resources:

- T-shirt
- Scissors
- Pencil or chalk
- Tape measure

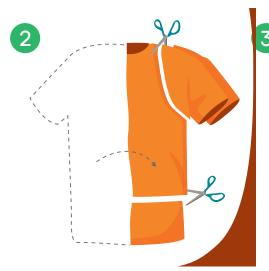
Individual activity

Get creative and find another use for clothes you were going to throw out. Here's a few ideas:

Make a tote bag from a t-shirt



Determine the best spots to cut around the neckline and sleeves. Measure down how deep you want your t-shirt tote bag to be. Measure 3 more inches and mark this spot.



You can fold your t-shirt in half and cut off the sleeves together so they are identical or just cut it freehand.

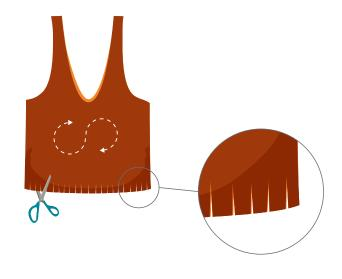


Unfold the T-shirt and cut a deep U shape at the neckline. By doing this you are creating the handles and the shape for the bag.



Turn the T-shirt inside out. You can sew the bottom or try this no-sew technique.

Create a fringe along the bottom by cutting into the T-shirt to create strips that are around 6-8 cm long and 1-2 cm wide.



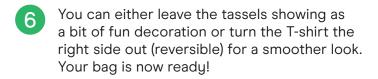
Charity Number 1146792 April 2021. ICM 13517



Make a tote bag from a t-shirt continued

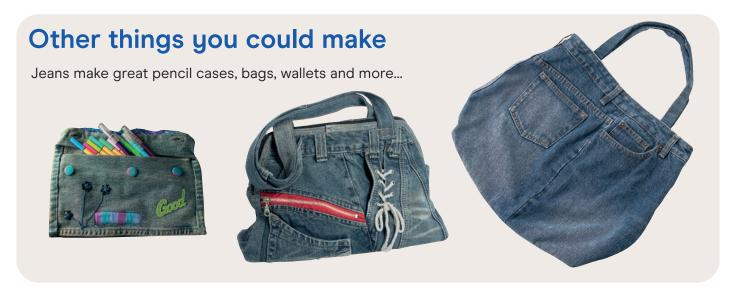
Tie the back and front of each strip together. To fill in the gaps betwen the knots, tie the top of each strip to the bottom of the adjacent strip.

Secure the strips at each end with a double knot.









Charity Number 1146792 April 2021. ICM 13517